Manchester Climate Change Framework 2020-25:


Latest Progress and Priorities 2021/22+

MANCHESTER CLIMATE CHANGE PARTNERSHIP

Manchester City Council Environment and Climate Change Scrutiny Committee

27TH MAY 2021



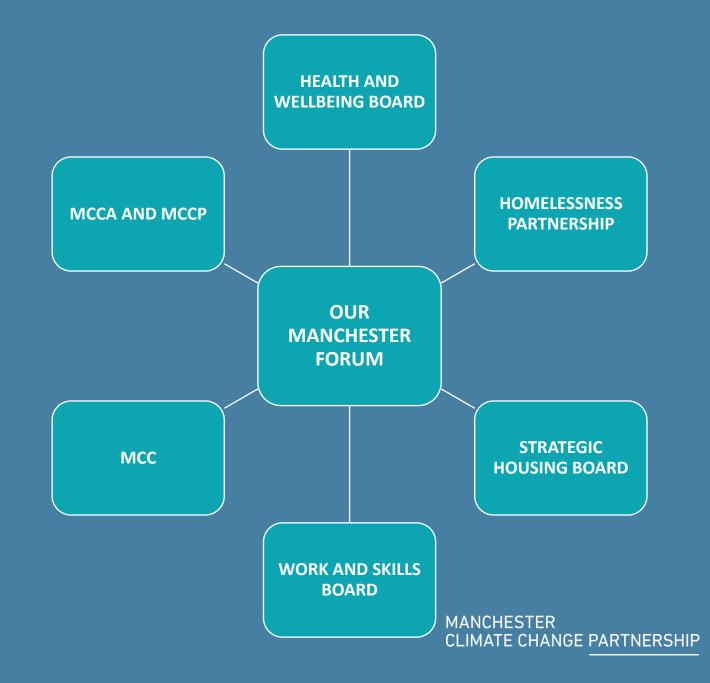


AGENDA

- 1. Context
- 2. Framework Overview
- 3. Priorities 2020
- 4. **Priorities 2021+**

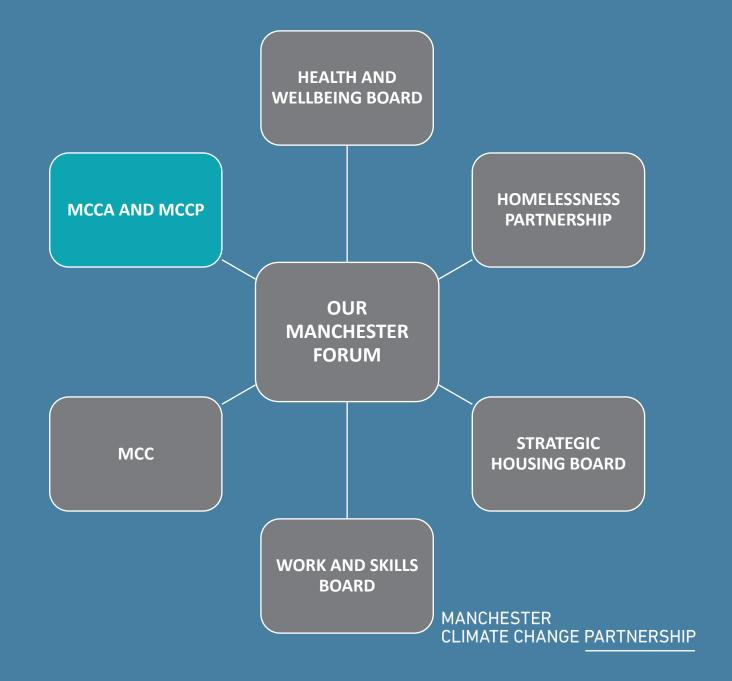
MANCHESTER CLIMATE CHANGE PARTNERSHIP





'Manchester will play its full part in limiting the impacts of climate change'

Our Manchester Strategy, arch 2021



MANCHESTER CLIMATE CHANGE FRAMEWORK 2020-25

Our strategy towards making Manchester a thriving, zero carbon, climate resilient city.

Version 1.0 February 2020

MANCHESTER CLIMATE CHANGE PARTNERSH MANCHESTER
CLIMATE CHANGE AGENCY

MANCHESTER CLIMATE CHANGE FRAMEWORK 2020-25

1) AIM: Manchester will play its full part in limiting the impacts of climate change and create a healthy, green, socially just city where everyone can thrive

2) HEADLINE OBJECTIVES								
CO ₂	Resilience	Health	Economy					

BUILDINGS (EXISTING AND NEW) THE THINGS WE BUY AND THROW AWAY THE THINGS WE BUY AND THROW AWAY

4) BOTTOM-UP ACTION Resident Action Business Action

5) TOP-DOWN ACTION / REMOVING BARRIERS – IMPLEMENTATION PLAN 2022-25

Infrastructure, policy, legislation, funding, etc

OUR AIM

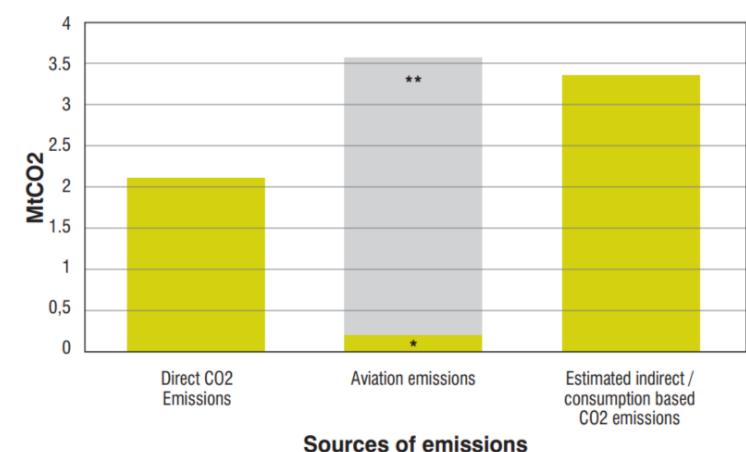
 Manchester will play its full part in limiting the impacts of climate change and create a healthy, green, socially just city where everyone can thrive.

OBJECTIVES

- 1. Staying within our carbon budgets
- 2. Climate adaptation and resilience
- 3. Health and wellbeing
- 4. Inclusive, zero carbon and climate resilient economy



1. STAYING WITHIN OUR CARBON BUDGETS OUR CO₂ EMISSIONS



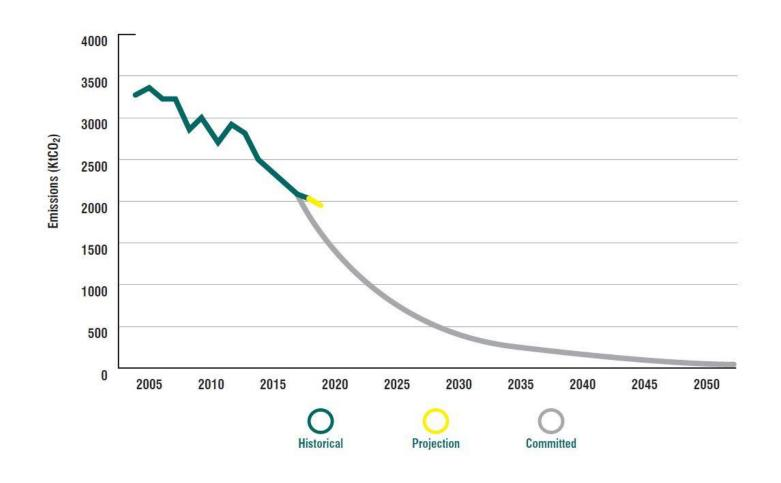
- ** Flights from Manchester Airport taken by non-Manchester residents and organisations
- * Flights taken by Manchester residents from Manchester and other UK airports

2. CLIMATE ADAPTATION AND RESILIENCE OCCURRENCE OF EXTREME WEATHER EVENTS IN GREATER MANCHESTER

EVENT	1945-1969 EVENTS		1970 – 1993 EVENTS		1994 – 2017 EVENTS	
FLOOD (ALL FORMS)	36	(44%)	24	(36%)	109	(52%)
STORM	18	(22%)	24	(36%)	44	(21%)
COLD	17	(21%)	11	(16%)	27	(13%)
FOG	8	(10%)	2	(3%)	15	(7%)
HEAT	2	(2%)	4	(6%)	10	(5%)
DROUGHT (WATER SHORTAGES)	1	(1%)	2	(3%)	5	(2%)
TOTAL EVENTS	82		67		210	

Source: Carter et al 2018. Available at: https://resin-cities.eu/cities/tier1/

1. STAYING WITHIN OUR CARBON BUDGETS: PROGRESS DIRECT EMISSIONS



1. STAYING WITHIN OUR CARBON BUDGETS: PROGRESS CONSUMPTION BASED EMISSIONS



WASTE AND WASTEWATER



CONSTRUCTION



FOOD AND DRINK



OTHER MANUFACTURED GOODS



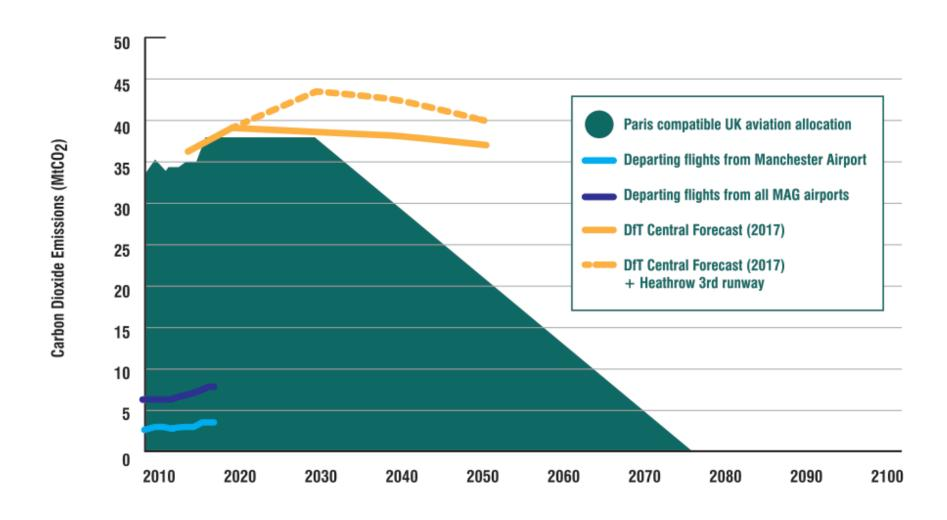
USE OF TRANSPORT BEYOND THE CITY

(Jones, 2019)

Full report available at:

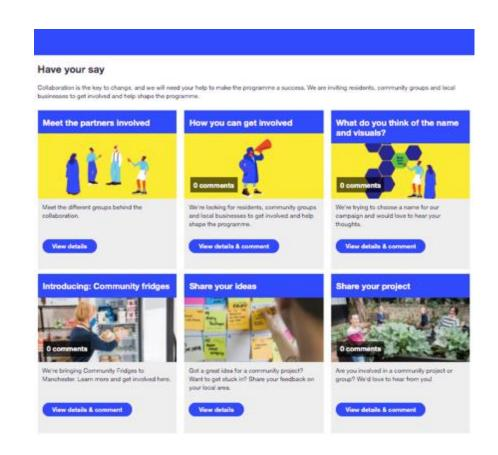
https://www.manchesterclimate.com/sites/default/files/Decarbonising%20Consumption%20in%20Manchester_0.pdf

1. STAYING WITHIN OUR CARBON BUDGETS: PROGRESS AVIATION EMISSIONS



PRIORITY 1: RESIDENTS AND COMMUNITIES

Zero Carbon and Resilient Communities



https://zerocarbonmanchester.commonplace.is/

PRIORITY 2: YOUNG PEOPLE

Manchester Climate Change Youth Board Manifesto to be launched in June 2021













PRIORITY 3: BUSINESSES AND ORGANISATIONS

https://www.manchesterclimate.com/zero-carbon-business-programme

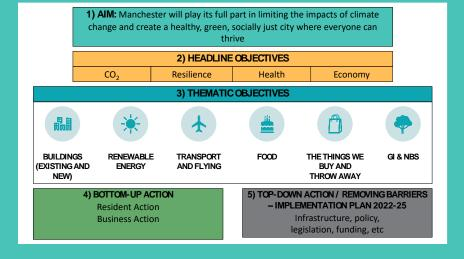




PRIORITY 4: FRAMEWORK V2

TIMESCALES:

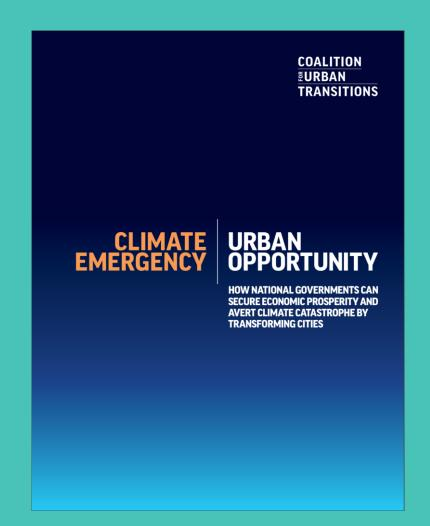
- Jun: thematic objectives developed & actions for residents & businesses developed
- Jul-Aug: consultation 1
- Sep: draft implementation plan 2022-25 developed
- Oct-Nov: consultation 2 draft implementation plan 2022-25
- Jan-Mar 2022: published & endorsed by MCC





PRIORITY 5: ALIGNMENT WITH GMCA AND GOVT

- 1. Unblocking barriers to action in Manchester
- 2. New partnership with gov
- 3. Net zero delivery framework





Local Authorities and the Sixth Carbon Budget



THANK YOU

MANCHESTER CLIMATE CHANGE PARTNERSHIP

For any further enquiries, please contact:

info@manchesterclimate.com

Or visit:

www.manchesterclimate.com

